

DATA SHEET





Total weight per square meter

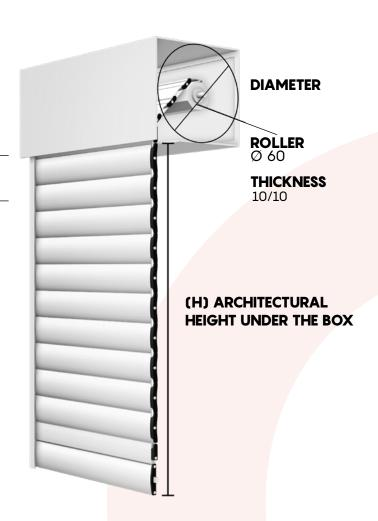
8 kg

Maximum recommended dimensions

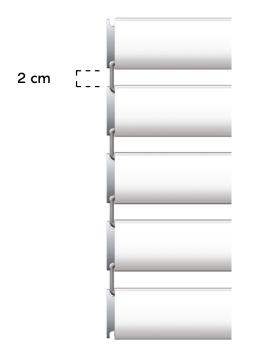
170 cm x 300 cm width x height

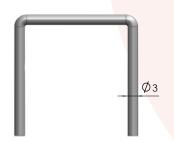
PACKAGE CONTENTS:

- Complete roller shutter curtain
- Safety springs for roller attachment with cover
- Rail brush



AVAILABLE DISTANCES BETWEEN THE ROLLER SHUTTER CURTAIN SLATS: 1





HOOKS new Solar® mini 2 cm

The distance between one slat and the other can have a variation of up to 3 mm

OVERALL DIMENSIONS TABLE

SPACER HOOKS 2 cm

UP TO 130 CM WIDTH ROLLER SHUTTER CURTAIN

FINISHED HEIGHT	DIAMETER
120	14,4
140	15,0
160	16,5
180	16,8
200	17,4
220	18,3
240	19,0
260	19,6
280	20,3
300	21,4

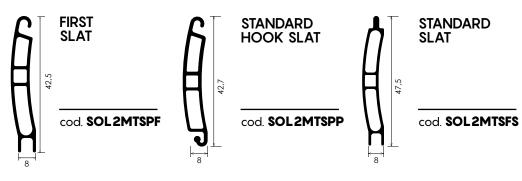
UP TO 170 CM WIDTH ROLLER SHUTTER CURTAIN

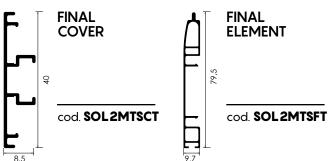
FINISHED HEIGHT	DIAMETER
120	14,6
140	15,9
160	16,8
180	16,9
200	17,8
220	18,5
240	19,5
260	20,0
280	20,5
300	21,7





EXTRUDED ALUMINUM PROFILES







STANDARD CAP cod. SOL 2MTSTS



FINAL CAP (PAIR) cod. **SOL2MTSTT**



SAFETY FINAL CAP (PAIR)

cod. **SOL2MTPF**



ROLLER HOOKING SLAT CAP

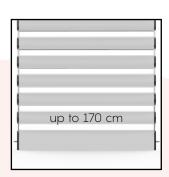
cod. **SOL2MTSTFAR**

CLOSURES



FINAL CLOSURE BOLT

cod. **SOL2TSCI**



MAXIMUM DIMENSIONS

This new Solar® model is available with a maximum width of 170 cm per single roller shutter curtain.



VERY REDUCED DIMENSIONS

New Solar® model with the smallest overall dimensions of the whole range. Suitable also for external boxes.



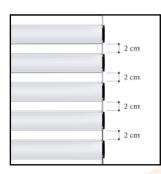
LOCK ON TERMINAL SLAT

This new Solar® model can only be closed with a stop on the end slat.



REGULAR SYSTEM

Patented feature that turns the new Solar® into a sunscreen. The Silent variant is not available for this model as its movement is already silent.



UNIQUE DISTANCE

The roller shutter curtain of this new Solar® can be ordered with a single 2 cm spacer.
In perfect harmony with the size of its slats.



HOW TO TAKE MEASUREMENTS

ROLLER SHUTTER CURTAIN WIDTH: measure the width by referring to the inside of the rails and report the measurement after subtraction of -7 mm.

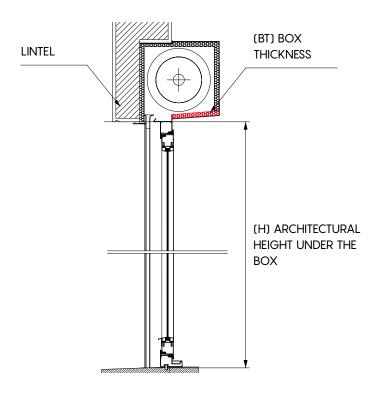
EXAMPLE: In case of real dimension 92,7 cm, you need to communicate 92 cm at the order placement



ROLLER SHUTTER CURTAIN HEIGHT: measure the height referring to the ARCHITECTURAL LIGHT and report the measurement after addition of +10 cm.

EX AMPLE: in case of exact dimension 210 cm, you need to communicate 220 cm at the order placement

For BT > 5 cm add 1 cm to the finished dimension for each additional cm



To calculate the finished height, add 10 cm up to a BT of 5 cm (H + 10 cm) to the dimension of the architectural height under the box H.

For box thickness BT over 5 cm, add 1 cm to the final dimension for each additional cm.

E.g.: box thickness BT 6 cm = H + 11 cm

E.g.: box thickness BT 8 cm = H + 13 cm

Example:

H = 210 cm dimension to be communicated 220 cm

Example:

BT 6 cm dimension to be communicated 221 cm Example:

BT 7 cm dimension to be communicated 222 cm

WARNING

At the order placement it is necessary to communicate only final dimensions: inner rail WIDTH -7mm

light HEIGHT + 10 cm if BT > 5 cm then add 1 cm to the final dimension for each additional cm

ACCESSORIES AND RAILS

WARNING: the SILENT function is not currently provided for this model.

OPTIONS FOR CURTAIN CLOSING



final bolt

COMPATIBLE RAILS

The rails have always the same height as the final dimension of the roller shutter curtain



GATS 001N

Required brush: up to width 100 cm bristle height 0,5 over 100 cm bristle height 0,7



GATS 006N

Required brush: up to width 100 cm bristle height 0,5 over 100 cm bristle height 0,7

Warning: for regular operation of the **newsolar®** it is necessary to use only the brush supplied with the configured and ordered rail, which is included in the package already cut at the required dimension.